# Deck Plans • CARNIVAL ENCOUNTER™

#### ACCOMMODATIONS SYMBOL LEGEND

- \* Twin Beds do not convert to a King Bed
- ➤ King Bed does not convert to Twin Beds
- ★ 2 Twin Beds (convert to King) and Single Sofa Bed
- 2 Twin Beds (convert to King) and 1 Upper Pullman \* 2 Twin Beds (convert to King) and 1 Upper Pullman (Beds do not
- convert to King when Pullman in use) ■ 2 Twin Beds (convert to King), Single Sofa Bed and 1 Upper Pullman
- † 2 Twin Beds (convert to King) and Double Sofa Bed
- 2 Twin Beds (convert to King) and 2 Upper Pullmans
- = 2 Twin Beds (convert to King), Single Sofa Bed with Convertible Bunk
- ↔ King Bed (does not convert to Twin Beds) and Double Sofa Bed
- # 2 Twin Beds (convert to King) and 2 Upper Pullmans (Beds do not convert to King when Pullmans in use)
- Connecting staterooms (ideal for families and groups of friends) All accommodations are non-smoking.

Accessible staterooms are available for guests with disabilities. For details, please contact: For US guests: Call Guest Access Services at 1-800-438-6744 ext. 70025, or visit

https://www.carnival.com/about-carnival/special-needs

For Australia and New Zealand guests: Call the Carnival Reservations Department, Guest Services: Australia 13 31 94; New Zealand 0800 442 095.

## **CATEGORIES**

PT Porthole

4A 4B 4C 4D 4E 4F 4G 4H Interior

5A Ocean View (obstructed views)

GB Grand Suite EB Extended Balcony Suite SB Presidential Suite

6A 6B Ocean View

Deck 11

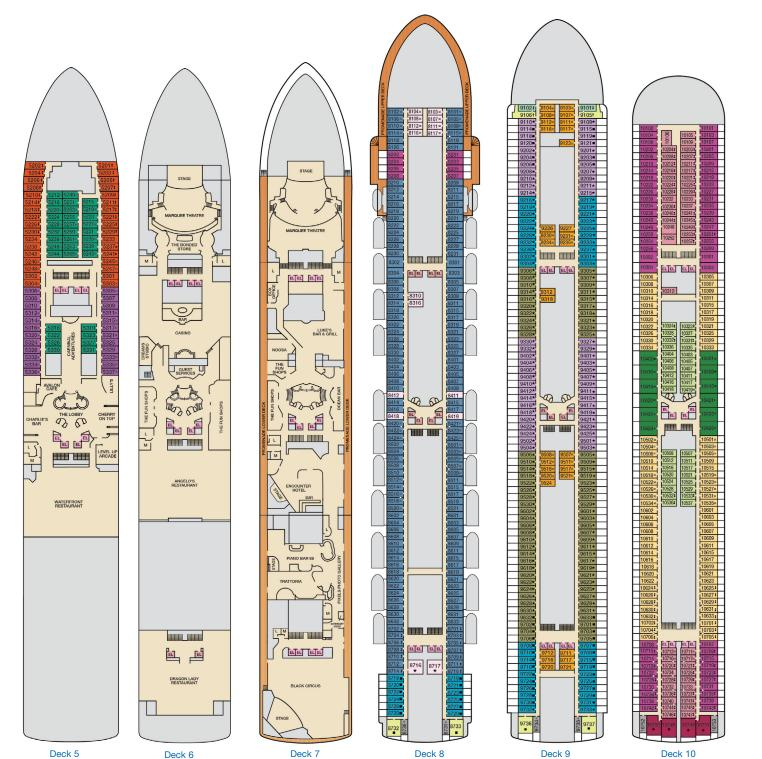
os ot Ocean Suite Byron Beach Accommodations: BY Ocean Suite VB Vista Suite

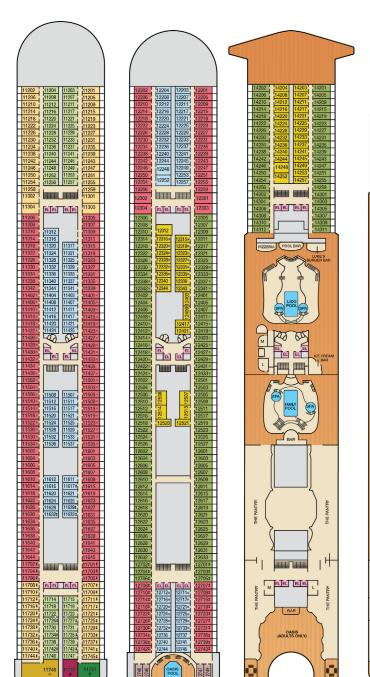
8A 8B 8C 8D Balcony

8M Aft-View Extended Balcony

Gross Tonnage: 108,865 Length: 951 Feet Beam: 118 Feet Cruising Speed: 20 Knots Guest Capacity: 2,600 (Double Occupancy)

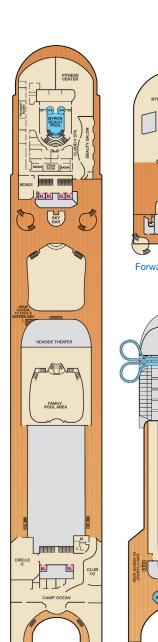
Total Staff: 1,100 Registry: The Bahamas



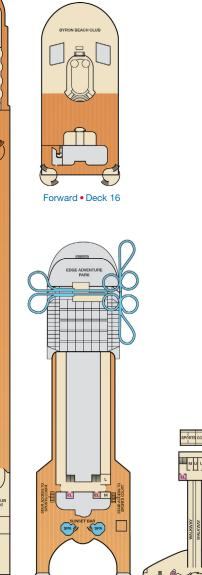


Deck 12

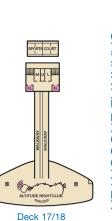
Deck 14



Deck 15



Aft • Deck 16



# CARNIVAL ENCOUNTER<sub>TM</sub>

### **ACCOMMODATIONS SYMBOL LEGEND**

- \* Twin Beds do not convert to a King Bed
- ➤ King Bed does not convert to Twin Beds
- ★ 2 Twin Beds (convert to King) and Single Sofa Bed 2 Twin Beds (convert to King) and 1 Upper Pullman
- \* 2 Twin Beds (convert to King) and 1 Upper Pullman (Beds do not convert to King when Pullman in use)
- 2 Twin Beds (convert to King), Single Sofa Bed and 1 Upper Pullman
- † 2 Twin Beds (convert to King) and Double Sofa Bed
- 2 Twin Beds (convert to King) and 2 Upper Pullmans
- = 2 Twin Beds (convert to King), Single Sofa Bed with Convertible Bunk
- ↔ King Bed (does not convert to Twin Beds) and Double Sofa Bed # 2 Twin Beds (convert to King) and 2 Upper Pullmans (Beds do
- not convert to King when Pullmans in use) Connecting staterooms (ideal for families and groups of friends)
- All accommodations are non-smoking

- --- Accessible Routes including Ramps
- Restrooms, Elevators, Lifts and other Accessible Areas
- Fully Accessible Staterooms (FAC)
- Fully Accessible Staterooms Single Side Approach (FAC-SSA) Ambulatory Accessible Staterooms (AAC)

Stateroom features and layouts may vary. Deck plans subject to change.

### **DECK PLANS**

For specific ship accessibility features, please contact:

For US guests: Call Guest Access Services at 1-800-438-6744 ext. 70025 or visit https://www.carnival.com/about-carnival/special-needs

For Australia and New Zealand guests: Call the Carnival Reservations Department, Guest Services: Australia 13 31 94; New Zealand 0800 442 095.



Gross Tonnage: 108,865 Length: 951 Feet Beam: 118 Feet Cruising Speed: 20 Knots Guest Capacity: 2,636 (Double Occupancy)
Total Staff: 1,100 Registry: The Bahamas

